





FIRE SAFETY WORKBOOK





NAME:

CLASS:

Are you overloading Electrical Safety 🗲 your sockets and putting your home **Amp Awareness** at risk of fire? Write the names of the items on the left in the spaces provided Add the values up to make sure the total is not more than 13 Amps 13A 13A Total = 13A Total = ာ 🔃 ဒီ 🔿 13A 13A Total = **3A** 13A Total =

Numeracy Framework Key Stage 2 and Communication

Smoke Alarms

How many people in your class have smoke alarms in their home?

Devise a tally chart with your information

No Smoke Alarm			Working Smoke Alarms			
Teachers	Boys	Girls	Teachers	Boys	Girls	

Draw a bar chart to represent your findings

Ask your school council to collect all of your information and using I.T. email your findings to your school Fire safety officer

Remember...test your smoke alarms once a week

If you do not have a smoke alarm, please contact your local Fire and Rescue Service for a Free Home Fire Safety Check

0800 169 1234

We welcome calls in Welsh and English

Numeracy Framework Key Stage 2 and Communication



Escape Plan

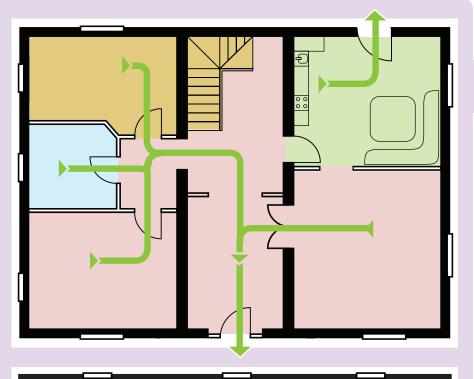
Remember...

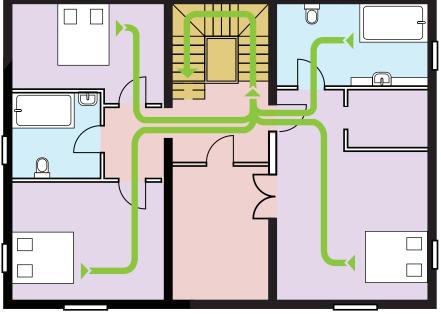
Get out

Call the Fire and Rescue Service out

999

Stay out!





Downstairs



Escape route

Bedtime Routine...

Put a guard around coal and log fires

Switch off and pull out all plugs that are not in use

Don't leave your mobile phone / tablet charging overnight

Close all doors to protect escape routes

Upstairs

Escaping from your home

Why is an Escape Plan important?

aw a	plan	of your	house l	below.	Rememb	er to sho	w the eso	cape rout	es
Do	wns	tairs							
Hn	staiı	16							

Escape from the Fire

Write your own story about escaping from a fire

Please include all the words below in your story



I woke up to the sound of the smoke alarm					

What to do if your clothes catch fire




Write the words beside the pictures





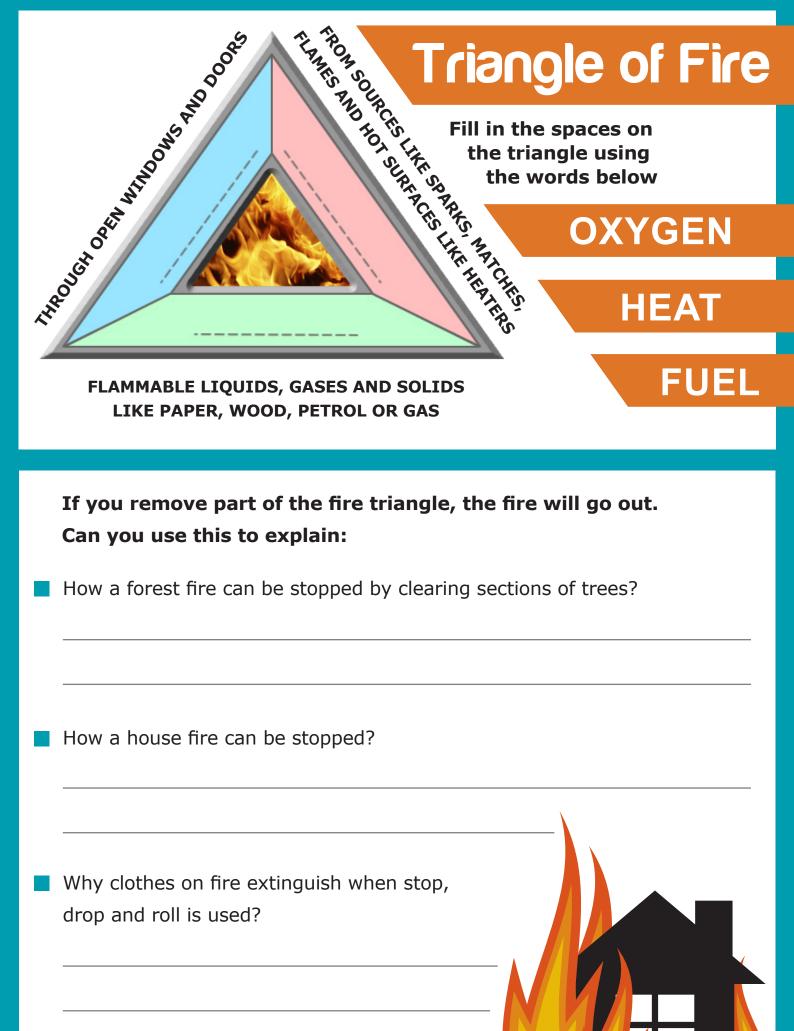







What should you do if you receive a burn?

Action	Do 🗸	Don't X
Remove Clothing		
Tell an adult		
Cool burn with cold water		
Seek medical attention		
Treat burn with hot water		
Phone 999		
Apply cream		



Spot the Dangers circle ten dangers in the picture below



In the boxes below explain why these are dangerous

1 6

2 7

8

4

5 10

Design a Poster Colour and cut out or draw your own Remind your family of the bedtime routine **EXTINGUISH** - Sockets - Mobile chargers - Guards around fires - Test smoke alarm - Close doors **©** - Exits to be clear - Candles **ALL CANDLES** - Cooking SWITCH OFF | PULL OUT ١ PLUGS NOT IN USE **TEST YOUR SMOKE ALARM UNPLUG YOUR** DON'T LEAVE TV (Oppool)