

Gwasanaeth Tân ac Achub De Cymru South Wales Fire and Rescue Service

# THIS BOOK BELONGS TO:



Name:

I live at:

**Phone number:** 



Draw your face under the Firefighter's helmet

#### LEARNING OBJECTIVES



This is a consequence based programme designed to teach children and their families to be responsible with matches and lighters.



To understand the dangers of being unsafe with fire.

## FIRE KNOWLEDGE TEST





Some fires are good and some are bad. Tick which fires are good and which are bad?





- A bush on fire
- Candles on a birthday cake
- A fire in a fireplace
- A house on fire
- Playing with fire or matches
- What is the number you dial for the Fire Service?



How can fire hurt you? Write a story or draw a picture showing how fire can hurt you.

If you find matches or a lighter, what should you do?

### TOOLS AND TOYS

Tools can be dangerous.
Children should never play with them!







Are these tools or toys? Tick the circle below.

TOOLS

TOYS

Who should use these in your household?

## GOOD FIRE OR BAD FIRE?



- Is this a good fire or a bad fire?
- Who should light the candles on a birthday cake?
- Where should the lighter be placed after lighting the candles?
  - What could happen if a lit candle fell from the cake?
    - Should your baby brother or sister light the candles on the cake?

#### BEING FIRE SAFE



Tick the circle next to the picture which shows the correct fire safe thing to do.

























#### CONGRATULATIONS!


You are learning to be fire safe.




## SAFE AND NOT SAFE

The objects shown below are either safe or unsafe items.

Put each object into their correct box by using the letters beside each one. The safe objects go into the toy box and the unsafe objects go into the tool box. Write the letter of the object into the circles of either the toy box or the tool box.









- What are the children doing in the picture above?
- What do you think could happen?
- Have you ever lit matches or used a lighter by yourself?
- Are children supposed to play with matches and lighters? Explain why:

If you saw these children playing with fire, what would you do?

# WHICH IS THE CORRECT THING TO DO?

Draw a line from the matches and lighter to the picture where you think the matches and lighter should be placed.



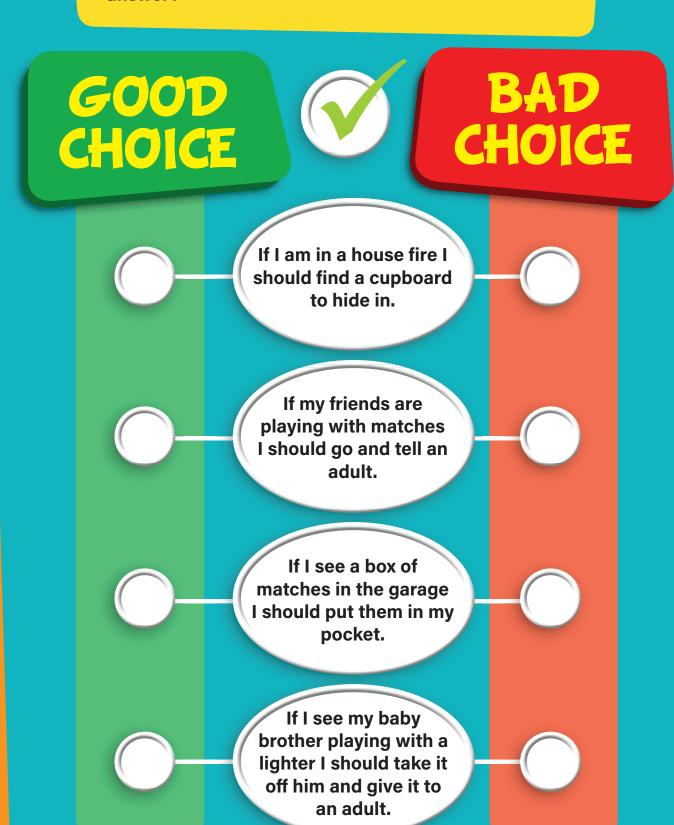




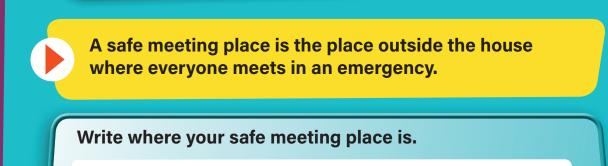




Which decision is a good choice and which decision is a bad choice? Tick the circle in either the green column or red column which you think is the correct answer?



# SAFE MEETING PLACE





Write the names of the people in your picture.

Why have you chosen this safe meeting place?

### KEY SAFETY MESSAGES

1

Matches and lighters are tools not toys.

- Always give matches or lighters to an adult.
- If your house is on fire, get out and go to your safe meeting place.

#### WELL DONE!

Remember to always practice being safe.



## NOTES

